
AS-6M30-HC

MONOCRYSTALLINE MODULE



ADVANCED PERFORMANCE & PROVEN ADVANTAGES

High module conversion efficiency up to 19.83% by using innovative Half-cell design and Multi-busbar(MBB) cell technology.

Low temperature coefficient and excellent performance under high temperature and low light conditions.

Robust aluminum frame ensures the modules to withstand wind loads up to 2400Pa and snow loads up to 5400Pa.

High reliability against extreme environmental conditions (passing salt mist, ammonia and hail tests).

Potential induced degradation (PID) resistance.

Positive power tolerance of $0 \sim +3 \%$.

CERTIFICATIONS

IEC 61215, IEC 61730, UL 1703, IEC 62716, IEC 61701, IEC TS 62804, CE, CQC, ETL(USA), JET(Japan), J-PEC(Japan), KS(South Korea), BIS(India), MCS(UK), CEC(Australia), FSEC(FL-USA), CSI Eligible(CA-USA), Israel Electric(Israel), InMetro(Brazil), TSE(Turkey)

ISO9001:2015: Quality management system

ISO14001:2015: Environmental management system

OHSAS18001:2007: Occupational health and safety management system

Passionately

committed to

delivering innovative

energy solution

SPECIAL WARRANTY

30 years limited product warranty.

Limited linear power warranty: 12 years 91.2% of the nominal power output, 30 years 80.6% of the nominal power output.







































ELECTRICAL CHARACTERISTICS AT STC					
Maximum Power (P _{max})	315W	320W	325W	330W	335W
Open Circuit Voltage (Voc)	40.0V	40.2V	40.4V	40.6V	40.8V
Short Circuit Current (Isc)	10.06A	10.14A	10.22A	10.30A	10.38A
Voltage at Maximum Power (V _{mp})	33.2V	33.4V	33.6V	33.8V	34.0V
Current at Maximum Power (Imp)	9.49A	9.59A	9.68A	9.77A	9.86A
Module Efficiency (%)	18.65	18.94	19.24	19.53	19.83
Operating Temperature	-40°C to +85°C				
Maximum System Voltage	1000V DC/1500V DC				
Fire Resistance Rating	Type 1(in accordance with UL1703)/Class C(IEC61730)				
Maximum Series Fuse Rating			20A		

STC: Irradiance 1000W/m², Cell temperature 25°C, AM1.5

ELECTRICAL CHARACTERISTICS AT NOCT					
Maximum Power (P _{max})	235W	239W	243W	247W	251W
Open Circuit Voltage (Voc)	37.0V	37.2V	37.4V	37.6V	37.8V
Short Circuit Current (Isc)	8.15A	8.22A	8.29A	8.36A	8.43A
Voltage at Maximum Power (Vmp)	30.2V	30.4V	30.6V	30.8V	31.0V
Current at Maximum Power (Imp)	7.79A	7.87A	7.95A	8.02A	8.10A

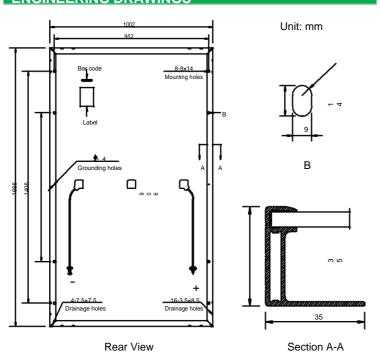
NOCT: Irradiance 800W/m², Ambient temperature 20°C, Wind Speed 1 m/s

MECHANICAL CHARACTERISTICS			
Cell type	Monocrystalline		
Number of cells	120 (6x20)		
Module dimensions	1686x1002x35mm (66.38x39.45x1.38inches)		
Weight	18.5kg (40.8lbs)		
Front cover	3.2mm (0.13inches) tempered glass with AR coating		
Frame	Anodized aluminum alloy		
Junction box	IP68, 3 diodes		
Cable	4mm ² (0.006inches ²)		
Connector	MC4 or MC4 compatible		

TEMPERATURE CHARACTERISTICS			
Nominal Operating Cell Temperature (NOCT)	43°C±2°C		
Temperature Coefficients of P _{max}	-0.36%/°C		
Temperature Coefficients of Voc	-0.28%/°C		
Temperature Coefficients of Isc	0.05%/°C		

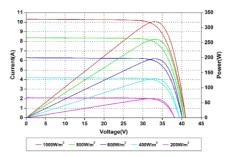
PACKAGING				
Standard packaging	30pcs/pallet			
Module quantity per 20' container	360pcs			
Module quantity per 40' container	780pcs(GP)/858pcs(HQ)			

ENGINEERING DRAWINGS

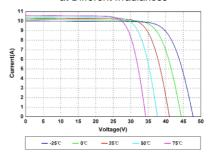


Specifications in this datasheet are subject to change without prior notice.

IV CURVES



Current-Voltage and Power-Voltage Curves at Different Irradiances



Current-Voltage Curves at Different Temperatures